Revised: 05-June-2006

Measure-iT™ High-Sensitivity Nitrite Assay Kit (M36051)

Quick Facts

Storage upon receipt:

- Store at ≤-20°C
- · Protect from light
- Avoid freeze/thaw cycles

Ex/Em: 365/450 nm

Introduction

The Measure-iTTM High-Sensitivty Nitrite Assay Kit provides easy and accurate quantitation of nitrite. The kit supplies concentrated assay reagent, nitrite standard, and developer. Simply dilute the reagent 1:100, load 100 μL into the wells of a microplate, add 1–10 μL sample volumes and mix. After a 10 minute incubation at room temperature, add 5 μL of developer and read the fluorescence (Figure 1). The assay has an optimal range of 20–500 pmol nitrite (Figure 2), making it up to 50 times more sensitive than colorimetric methods utilizing the Griess reagent. Nitrates may be analyzed after quantitative conversion to nitrites through enzymatic reduction 1 ; used in this manner, the assay provides effective quantitation of nitric oxide. The assay is performed at room temperature, and the signal is stable for at least 3 hours. Common contaminants are well tolerated in the assay. The kit provides sufficient material for 2,000 assays.

Materials

Kit Contents

- Component A: Measure-iT[™] nitrite quantitation reagent, 2.0 mL of a 100X concentrate in 0.62 M HCl
- Component B: Measure-iT[™] nitrite quantitation developer, 10 mL of 2.8 M NaOH
- Component C: Measure-iT[™] nitrite quantitation standard, 1 mL of 11 mM sodium nitrite

Sufficient materials are supplied for 2,000 assays, based on a 100 μ L assay volume in a 96-well microplate format. The Measure-iTTM nitrite assay can also be adapted for use in cuvettes or 384-well microplates.

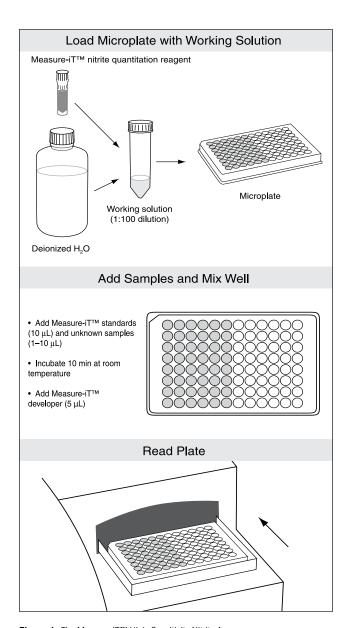


Figure 1. The Measure-iT™ High-Sensitivity Nitrite Assay.

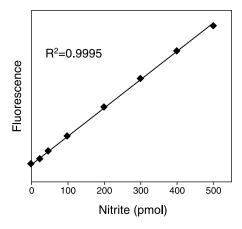


Figure 2. Linearity and sensitivity of the Measure-iT™ High-Sensitivity Nitrite Assay. Triplicate 10 µL samples of nitrite were assayed; fluorescence was measured at 365/450 nm and plotted versus picomoles of nitrite. Background fluorescence was not subtracted. The variation (CV) of replicate samples was <2%.

Storage

Upon receipt, store the kit at $\leq -20^{\circ}\text{C}$, protected from light. Under these conditions the components should be stable for at least 6 months. For convenience, Measure-iTTM nitrite quantitation reagent may be stored indefinitely at room temperature, protected from light.

Handling and Disposal

We must caution that no data are available addressing the toxicity of the Measure-i T^{TM} nitrite quantitation reagent. Treat the reagent with the same safety precautions as all other chemicals with unknown toxicity, and dispose in accordance with local regulations.

Experimental Protocol

General Considerations

During all steps, protect the Measure-iT™ nitrite quantitation reagent concentrate and the working solution from light as much as possible. Allow the kit components to equilibrate to room temperature before use. The assay temperature is "room temperature," defined here as 20–25°C. Assay temperatures outside this range have not been tested but may be acceptable.

Nitrite Assay Procedure

- 1. Dilute the Measure-iTTM nitrite quantitation standard 100-fold with deionized $\mathbf{H}_2\mathbf{O}$. For example, dilute 50 μL of the Measure-iTTM nitrite quantitation standard (Component C) with 4.95 mL deionized $\mathbf{H}_2\mathbf{O}$ to prepare 5 mL of 110 μM nitrite standard stock solution. This solution is stable for at least 1 week when stored at \leq 6°C; storage at \leq -4°C is recommended.
- 2. Prepare Measure-iTTM nitrite quantitation standard dilutions. Dilute the 110 μ M nitrite solution prepared in step 1 with deionized H₂O according to Table 1. We recommend preparing fresh nitrite standards every 7 days; however, the nitrite standards may remain stable for longer periods when stored at \leq -4°C.

- 3. Prepare a working solution of the Measure-iTTM nitrite quantitation reagent. For example, for $\sim \! 100$ assays, dilute $100~\mu L$ of Measure-iTTM nitrite quantitation reagent (Component A) with 10~mL deionized H_2O in a disposable plastic container and mix well. For best results, briefly agitate the Measure-iTTM nitrite quantitation reagent before use.
- **4.** Load 100 μ L of the working solution into each microplate well. Diluted Measure-iTTM nitrite quantitation reagent is stable for at least 3 hours at room temperature, protected from light.
- 5. Add 10 μ L of each nitrite standard prepared in Step 2 to separate wells and mix well. Duplicates or triplicates of the standards are recommended.
- 6. Add 1–10 μ L of each unknown nitrite sample to separate wells and mix well. Duplicates or triplicates of the unknown samples are recommended. Some contaminating substances may interfere with the assay (see below). For highest precision, the volumes of all reactions can be equalized by adding a small volume of the dilution buffer. Equalizing the volumes is especially important in cases where contaminating substances may be present.
- 7. Incubate at room temperature and add developer. Incubate the microplate at room temperature for 10 minutes and add 5 μ L of Measure-iTTM nitrite quantitation developer (Component B) to each well.
- **8.** Measure the fluorescence using a microplate reader (excitation/emission maxima are 365/450 nm). The fluorescence signal is stable for at least 3 hours at room temperature.
- **9.** Use a standard curve to determine the unknown nitrite concentration. For the nitrite standards, plot the nitrite concentration vs. fluorescence and fit a straight line to the data points.

Table 1. Preparation of Measure-iT™ Nitrite Quantitation Standards.

Concentration of Nitrite Standard (µM)	Volume of Nitrite Stock Solution * (µL)	Volume of Deionized H ₂ O (µL)
0	0	1,000
2.75	25	975
5.5	50	950
11	100	900
22	200	800
33	300	700
44	400	600
55	500	500

^{* 110} μ M nitrite standard stock solution prepared in step 1.

Table 2. Picomole-to-Concentration Conversion.

Picomoles Nitrite	Final Concentration (µM)	Concentration (µM) of Nitrite in Given Sample Volume		
		1 μL	5 μL	10 µL
5	0.5	5	1	0.5
100	1	100	20	10
500	5	500	100	50

^{*} The Measure-iT™ High-Sensitivity Nitrite assay is designed to detect 20–500 pmol of nitrite in a 100 μL assay volume. Sample volumes may vary from 1–10 μL; therefore, sample concentration may vary from 0.5–500 μM.

Protocol Details

Generating Standard Curves and Extending the Assay Range

In this manual we have plotted standard curves as picomoles of nitrite vs. fluorescence. Alternatively, the x-axis can be expressed in units of molarity or as the concentration of the added sample. Table 2 is provided to facilitate these unit conversions.

The assay is linear from 20–500 pmol nitrite (Figure 2). For best results at the low end of the standard curve, the line should be forced through the background point (or through zero if background has been subtracted). When prepared as described above, the lowest nitrite-containing standard represents 25 pmol of nitrite.

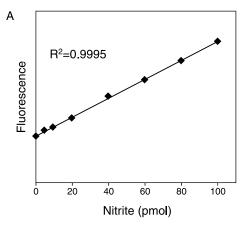
To assess the reliability of the assay in the low range, use smaller volumes of the standards (e.g. 2 $\mu L)$ to yield a standard curve ranging from 0–100 pmol (Figure 3). If desired, the utility of the assay can be extended up to 1,000 pmol. For assays in this range, use 20 μL of the prepared standards instead of the 10 μL used above.

Contaminating Substances

A number of common contaminants have been tested in the Measure-iTTM High-Sensitivity Nitrite assay, and most are well tolerated (Table 3). For untested contaminating substances, and for highest accuracy, the standards should be assayed under the same conditions as the unknown samples. For example, if the experimental samples are in a non-standard buffer and if 10 mL volumes of these samples are used, then add 10 mL of the non-standard buffer (lacking nitrite) when assaying the standards.

Excitation and Emission Maxima

The excitation and emission spectra for the Measure-iTTM nitrite quantitation reagent bound to nitrite under assay conditions are shown in Figure 4. Excitation bands appear at 328, 346, 362, and 381 nm. The emission spectrum exhibits 3 major peaks of fluorescence intensity at 388, 407, and 427 nm, with a prominent shoulder at 450 nm. Excitation and emission wavelengths of 365 and 450 nm, respectively, are used since they are among the most common commercially available filters. During development of the Measure-iTTM High-Sensitivity Nitrite assay, increased sensitivity was not achieved by using an emission wavelength closer to 410 nm on a monochromator system.



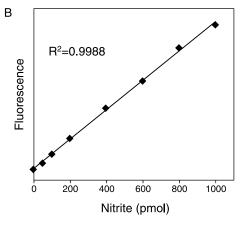


Figure 3. Extended Range for the Measure- iT^{TM} High-Sensitivity Nitrite Assay. Triplicate 2 μ L (Panel A) or 20 μ L (Panel B) samples of nitrite were assayed using the Measure- iT^{TM} High-Sensitivity Nitrite Assay. Fluorescence was measured at 365/450 nm and plotted versus picomoles of nitrite. Background fluorescence was not subtracted. The variation (CV) of replicate nitrite samples for both 2 μ L and 20 μ L volumes was <6%.

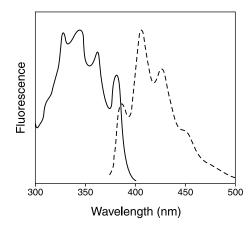


Figure 4. Normalized excitation and emission maxima for the Measure-iT™ nitrite quantitation reagent bound to nitrite.

Table 3. Effect of Contaminants in the Measure-iT™ High-Sensitivity Nitrite Assay.*

Contaminant	Final Concentration in the Assay	Concentration in 10 µL Sample	Concentration in 5 µL Sample	Result
Tris, EDTA (pH 7.5)	10 mM/1 mM	100 mM/10 mM	200 mM/20 mM	OK
BSA	10 μg/mL	100 μg/mL	200 μg/mL	NR
BSA	1 μg/mL	10 μg/mL	20 μg/mL	OK
Ascorbic acid	1 μΜ	10 μΜ	20 μΜ	NR
D-(+)-Glucose	10 μΜ	100 μΜ	200 μΜ	OK
DTT	10 μΜ	100 μΜ	200 μΜ	OK
Azide	10 μΜ	100 μΜ	200 μΜ	OK
Cysteine	10 μΜ	100 μΜ	200 μΜ	OK
Glutathione	10 μΜ	100 μΜ	200 μΜ	OK
NaCl	5 μΜ	50 μM	100 μΜ	OK
ATP	10 μΜ	100 μΜ	200 μΜ	OK

^{*} Nitrite standards were assayed in the presence or absence of contaminants at the indicated final concentrations. Equivalent concentrations (approximate) in 10 μ L or 5 μ L sample volumes are also listed. Results are given either as OK = usually less than 10% perturbation, or as NR = not recommended.

Reference

1. Anal Biochem 126, 131 (1982).

Product List Current prices may be obtained from our Web site or from our Customer Service Department.

Cat #	Product Name	Unit Size
M36051	Measure-iT™ High-Sensitivity Nitrite Assay Kit *2000 assays*	1 kit

Contact Information

Further information on Molecular Probes products, including product bibliographies, is available from your local distributor or directly from Molecular Probes. Customers in Europe, Africa and the Middle East should contact our office in Paisley, United Kingdom. All others should contact our Technical Service Department in Eugene, Oregon.

Please visit our website—probes.invitrogen.com—for the most up-to-date information.

Molecular Probes. Inc.

29851 Willow Creek Road, Eugene, OR 97402 Phone: (541) 465-8300 • Fax: (541) 335-0504

Customer Service: 6:00 am to 4:30 pm (Pacific Time)

Phone: (541) 335-0338 • Fax: (541) 335-0305 • probesorder@invitrogen.com

Toll-Free Ordering for USA:

Order Phone: (800) 438-2209 • Order Fax: (800) 438-0228

Technical Service: 8:00 am to 4:00 pm (Pacific Time) Phone: (541) 335-0353 • Toll-Free (800) 438-2209 Fax: (541) 335-0238 • probestech@invitrogen.com

Invitrogen European Headquarters

Invitrogen, Ltd. 3 Fountain Drive Inchinnan Business Park Paisley PA4 9RF, UK

Phone: +44 (0) 141 814 6100 • Fax: +44 (0) 141 814 6260

Email: euroinfo@invitrogen.com

Technical Services: eurotech@invitrogen.com

Molecular Probes products are high-quality reagents and materials intended for research purposes only. These products must be used by, or directly under the supervision of, a technically qualified individual experienced in handling potentially hazardous chemicals. Please read the Material Safety Data Sheet provided for each product; other regulatory considerations may apply.

Limited Use Label License No. 223: Labeling and Detection Technology

For research use only. Not intended for any animal or human therapeutic or diagnostic use. The purchase of this product conveys to the buyer the non-transferable right to use the purchased amount of the product and components of the product in research conducted by the buyer (whether the buyer is an academic or for-profit entity). The buyer cannot sell or otherwise transfer (a) this product (b) its components or (c) materials made using this product or its components to a third party or otherwise use this product or its components or materials made using this product or its components for Commercial Purposes. The buyer may transfer information or materials made through the use of this product to a scientific collaborator, provided that such transfer is not for any Commercial Purpose, and that such collaborator agrees in writing (a) to not transfer such materials to any third party, and (b) to use such transferred materials and/or information solely for research and not for Commercial Purposes. Commercial Purposes means any activity by a party for consideration and may include, but is not limited to: (1) use of the product or its components in manufacturing; (2) use of the product or its components to provide a service, information, or data; (3) use of the product or its components for therapeutic, diagnostic or prophylactic purposes; or (4) resale of the product or its components, whether or not such product or its components are resold for use in research. Invitrogen Corporation will not assert a claim against the buyer of infringement of the above patents based upon the manufacture, use or sale of a therapeutic, clinical diagnostic, vaccine or prophylactic product developed in research by the buyer in which this product or its components was employed, provided that neither this product nor any of its components was used in the manufacture of such product. If the purchaser is not willing to accept the limitations of this limited use statement, Invitrogen is willing to accept return of the product with a full r

Several Molecular Probes products and product applications are covered by U.S. and foreign patents and patents pending. All names containing the designation ® are registered with the U.S. Patent and Trademark Office.

Copyright 2006, Molecular Probes, Inc. All rights reserved. This information is subject to change without notice.